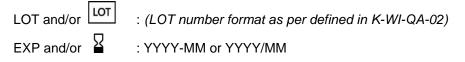


## PRIMARY PACKAGING/ INDIVIDUALLY SEALED CONTAINER

Brand Name or Identity of Manufacturer/Importer



CE mark (minimum height of 5mm with notified body's number)

Any additional marking required by local regulations



## SECONDARY PACKAGING/ CONSUMER BOX

Remark: Equivalent statement may be used to convey the information in this secondary packaging; however, it shall carry the same meaning

## FRONT PANEL

## Brand Name [logo] [Sub-brand/ Types] No. of condoms contain in the package

#### **BACK/ LEFT SIDE/ RIGHT SIDE PANELS**

Carex® logo [Types] [With reservoir tip] [Nominal width] [Shape and Texture] [Lubricated or Dry] [Coloured or Natural] [Flavours] (Required if flavoured) [Nominal Length] (Required if less than 160mm) [Drawing of a condom] (Optional to convey all above information)

Carex® [Types/ Texture] condoms are designed for pleasure and reliability. • Conform to ISO 4074

When used correctly every time you have sex, condom intended for contraception and prevention of sexually transmitted infections.

This product contains natural rubber latex which may cause allergic reactions including anaphylactic shock if the user is allergic to latex.	OR	LATEX
Condom is medical device	OR	MD
Use each condom only once.	OR	2
For maximum benefit, carefully follow the condom instructions inside this package.	OR	Ĩ
Store in a cool, dry place away from direct sunlight.	OR	ᅾ絭
DO NOT USE OIL-BASED LUBRICANTS, such as petroleum jelly, vegetable/mineral oils or cold cream, as these may damage the latex condom.		

100% ELECTRONICALLY TESTED

QUALITY ASSURANCE [logo]



## KAREX INDUSTRIES SDN. BHD.

K-IFU-01/1 Rev 10<sup>th</sup> October 2024 (v.1)


# Manufacturer OR

# Karex Industries Sdn. Bhd.

PTD 7906 & 7907, Taman Pontian Jaya, Batu 34, Jalan Johor, 82000 Pontian, Johor Darul Takzim, Malaysia.

## CE mark

(minimum height of 5mm with notified body's number)



Advena Limited

Tower Business Centre, 2nd Flr., Tower Street, Swatar, BKR 4013 Malta



: XXX company & address

UDI

## UDI or other format [Barcode]

(When AIDC carriers other than the UDI carrier are part of the product labelling, the UDI carrier shall be readily identifiable and UDI symbol may be used as appropriate. Otherwise, the use of UDI symbol shall not be obligatory)

## BOTTOM PANEL

LOT and/or

: (LOT number format as per defined in K-WI-QA-02)

EXP and/or

: YYYY-MM or YYYY/MM



## **INSTRUCTION FOR USE (IFU)**

Remark: Information or statements in this IFU may be rephrased accordingly; however, it shall carry the same meaning.

## FRONT

I	MPORTANT POINTS TO KNOW BEFORE USING A CONDOM	Carex® [logo]
1. 2.	If extra lubrication is needed, use water-based lubricants. DO NOT USE OIL BASED LUBRICANTS such as petroleum jelly, baby oil, body lotions, massage oils, butter, margarine, etc., as they may weaken the condom and cause subsequent failure of the product. If you're using topical medicines, please consult a doctor or pharmacist about the compatibility of topical medicines that might come in contact with the condom.	Instruction For Use
3.	Do not use the condom if the rubber materials are sticky or brittle. If the individual container is obviously damaged, discard that condom and use a new one from an undamaged package.	
4. 5	Seek medical assistance as soon as possible, at least within 72 hours should a condom leak or burst during use.	
5. 6.	Condoms are for single use only; reusing condom could increase the risk of breakage and infection. When used correctly every time you have sex, latex condoms help	
7.	prevent pregnancy, reduce the risk of transmitting HIV/AIDS and other sexually transmitted infection. No method of contraception can provide 100% protection against	
	pregnancy or transmission of HIV and STIs. If you suspect that you or your partner may have become pregnant or infected, consult your doctor immediately.	
8.	This product contains natural rubber latex which may cause allergic reactions including anaphylactic shock. If you are allergic to natural rubber latex products, consult your doctor for advice before use.	
9. 10.	Store in a cool dry place away from direct sunlight. Keep away from children.	
	There is a risk of choking using a condom orally. The use of additional lubricants during anal sex may reduce the risk of breakage.	
	Condom is a medical device intended to be used by lay persons - adult male or female. Report any serious incident occurred from using the device to the	
	manufacturer and the relevant national competent authority. These condoms conform to International Standard ISO 4074/ EN ISO 4074.	
	Karex Industries Sdn. Bhd. PTD 7906 & 7907, Taman Pontian Jaya,	CE mark
	Batu 34, Jalan Johor, 82000 Pontian, Johor Darul Takzim, Malaysia.	(minimum height of 5 mm with notified body's number and correct font, to be placed beside manufacturer's detail)
		Revision Date: 10 <sup>th</sup> October 2024 (v.1)
		Master reference information: K-IFU-01/1 (v.1)



## KAREX INDUSTRIES SDN. BHD.

K-IFU-01/1 Rev 10<sup>th</sup> October 2024 (v.1)

## BACK







- Carefully tear off foil pack, making sure not to damage the condom.
- 2. During removal from foil, avoid damage to the condom by fingernails, jewelry and etc.
- Squeeze the reservoir end of the condom gently, between the thumb and the forefinger to expel the air out of the tip, while placing the condom over the head of the erect penis. This must be done before any contact occurs between the penis and the partner's body to assist in the prevention of sexually transmitted infectious and pregnancy.





- 4. While still holding the reservoir tip, unroll the condom over the entire length of the erect penis with the other hand.
- 5. Stop and check if the condom slipping off or tightening excessively onto the penis as this might lead to breakage.
- 6. After ejaculation, hold on the rim of the condom and slowly withdraw the penis while it is still erect so that the condom does not slip off.
- 7. Remove the condom from your penis by sliding it off slowly. It is important not to permit the penis or used condom to touch the vagina area after withdrawal.
- 8. Wrap the used condom and dispose it hygienically in a closed rubbish bin.

Ť	Store in a cool, dry place	淡	Keep away from sunlight	Χ	Use by date
LATEX	Contains natural rubber latex		Manufacturer	<b></b>	Consult instructions for use
	Importer	2	Do not reuse	LOT	Batch code
EC REP	European authorized representative	MD	Medical device	UDI	Unique Device Identifier
Remark: Add in definition of any other symbols used on the packaging					



## **Document History**

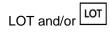
Version No	Author	Date	Description of Change
1	Nurul Syazwani	10.10.2024 New format for draft label K-IFU-01/1	
			(normal intended use)



I-IFU-01 Rev 10<sup>th</sup> October 2024 (v.6)

## PRIMARY PACKAGING/ INDIVIDUALLY SEALED CONTAINER

Brand Name or Identity of Manufacturer/ Importer



: (LOT number format as per defined in I-WI-QA-02)

EXP and/or : YYYY-

: YYYY-MM or YYYY/MM

CE mark (minimum height of 5mm with notified body's number)

Any additional marking required by local regulations.



#### SECONDARY PACKAGING/ CONSUMER BOX

Remark: Equivalent statement may be used to convey the information in this secondary packaging; however, it shall carry the same meaning

### FRONT PANEL

## Brand Name [logo] [Sub-brand/ Types]

#### No. of condoms contain in the package.

#### **BACK / LEFT SIDE/ RIGHT SIDE PANELS**

Brand Name logo [Types] [With reservoir tip] [Nominal width] [Shape and Texture] [Lubricated or Dry] [Coloured or Natural] [Flavours] (Required if flavoured) [Nominal Length] (Required if less than 160mm) [Drawing of a condom] (Optional to convey all above information)

Brand Name [Types/ Texture] condoms are designed for pleasure and reliability.

• Conform to EN ISO 4074.

When used correctly every time you have sex, condom intended for contraception and prevention of sexually transmitted infections.

This product contains natural rubber latex which may cause allergic reactions OR including anaphylactic shock if the user is allergic to latex.

Condom is medical device	OR	MD
Use each condom only once.	OR	2
For maximum benefit, carefully follow the condom instructions inside this package.	OR	
Store in a cool, dry place away from direct sunlight.	OR	ᅾ絭
DO NOT USE OIL-BASED LUBRICANTS, such as petroleum jelly, vegetable/mineral oils or cold cream, as these may damage the latex condom.		
100% ELECTRONICALLY TESTED		QUALITY

QUALITY ASSURANCE [logo]

ATE



I-IFU-01 Rev 10<sup>th</sup> October 2024 (v.6)

Manufacturer



Innolatex Sdn. Bhd. Lot 591 & 594, Persiaran Raja Lumu, Pandamaran Industrial Estate, 42000 Port Klang, Selangor, Malaysia.

#### **CE mark**

(minimum height of 5mm with notified body's number)

EU Authorized Representative OR



Advena Limited Tower Business Centre, 2nd Flr., Tower Street, Swatar, BKR 4013 Malta



: XXX company & address



#### UDI or other format [Barcode]

(When AIDC carriers other than the UDI carrier are part of the product labelling, the UDI carrier shall be readily identifiable and UDI symbol may be used as appropriate. Otherwise, the use of UDI symbol shall not be obligatory)

## **BOTTOM PANEL**

LOT and/or

: (LOT number format as per defined in I-WI-QA-02)

EXP and/or

: YYYY-MM or YYYY/MM



## **INSTRUCTION FOR USE**

Remark: Information or statements in this IFU may be rephrased accordingly; however, it shall carry the same meaning.

## FRONT

IMPORTANT POINTS TO KNOW BEFORE USING A CONDOM	Brand Name [logo]
<ol> <li>If extra lubrication is needed, use water-based lubricants.</li> <li>DO NOT USE OIL BASED LUBRICANTS such as petroleum jelly, baby oil, body lotions, massage oils, butter, margarine, etc., as they may weaken the condom and cause subsequent failure of the product. If you're using topical medicines, please consult a doctor or pharmacist about the compatibility of topical medicines that might come in contact with the condom.</li> </ol>	Instruction For Use
3. Do not use the condom if the rubber materials are sticky or brittle. If the individual container is obviously damaged, discard that condom and use a new one from an undamaged package.	
4. Seek medical assistance as soon as possible, at least within 72 hours should a condom leak or burst during use.	
5. Condoms are for single use only; reusing condom could increase the risk of breakage and infection.	
6. When used correctly every time you have sex, latex condoms help prevent pregnancy, reduce the risk of transmitting HIV/AIDS and other sexually transmitted infection.	
7. No method of contraception can provide 100% protection against pregnancy or transmission of HIV and STIs. If you suspect that you or your partner may have become pregnant or infected, consult your doctor immediately.	
8. This product contains natural rubber latex which may cause allergic reactions including anaphylactic shock. If you are allergic to natural rubber latex products, consult your doctor for advice before use.	
<ol> <li>Store in a cool dry place away from direct sunlight.</li> <li>Keep away from children.</li> </ol>	
<ul><li>11. There is a risk of choking using a condom orally.</li><li>12. The use of additional lubricants during anal sex may reduce the risk of breakage.</li></ul>	
13. Condom is a medical device intended to be used by lay persons - adult male or female.	
<ul><li>14. Report any serious incident occurred from using the device to the manufacturer and the relevant national competent authority.</li><li>15. These condoms conform to International Standard ISO 4074/ EN ISO 4074.</li></ul>	
Innolatex Sdn. Bhd.	CE mark
Lot 591 & 594, Persiaran Raja Lumu, Pandamaran Industrial Estate, 42000 Port Klang, Selangor, Malaysia.	(minimum height of 5 mm with notified body's number and correct font, to be placed beside manufacturer's detail)
	Revision Date: 10 <sup>th</sup> October 2024 (v.6)
	Master reference information: I-IFU-01 (v.6)



I-IFU-01 Rev 10<sup>th</sup> October 2024 (v.6)

## **BACK PANEL**

Instruction	For Use	

- Carefully tear off foil pack, making sure not to damage the condom.
- 2. During removal from foil, avoid damage to the condom by fingernails, jewelry and etc.
- Squeeze the reservoir end of the condom gently, between the thumb and the forefinger to expel the air out of the tip, while placing the condom over the head of the erect penis. This must be done before any contact occurs between the penis and the partner's body to assist in the prevention of sexually transmitted infectious and pregnancy.







- While still holding the reservoir tip, unroll the condom over the entire length of the erect penis with the other hand.
- 5. Stop and check if the condom slipping off or tightening excessively onto the penis as this might lead to breakage.
- 6. After ejaculation, hold on the rim of the condom and slowly withdraw the penis while it is still erect so that the condom does not slip off.
- 7. Remove the condom from your penis by sliding it off slowly. It is important not to permit the penis or used condom to touch the vagina area after withdrawal.
- 8. Wrap the used condom and dispose it hygienically in a closed rubbish bin.

Ť	Store in a cool, dry place	*	Keep away from sunlight	X	Use by date
LATEX	Contains natural rubber latex		Manufacturer		Consult instructions for use
	Importer	8	Do not reuse	LOT	Batch code
EC REP	European authorized representative	MD	Medical device	UDI	Unique Device Identifier
Remark: Add in definition of any other symbols used on the packaging					



## **Document History**

Version No	Author	Date	Description of Change
05	Nurul Syazwani	10.07.2024	Revised instruction for use.
06	Nurul Syazwani	10.10.2024	Rearrange content and format of draft label. Remove 'Do not use if Package is damaged' symbol from section IFU – Back side.



M-IFU-01 Rev 10<sup>th</sup> October 2024 (v.4)

## PRIMARY PACKAGING/ INDIVIDUALLY SEALED CONTAINER

Brand Name or Identity of Manufacturer/Importer

LOT and/or LOT : (LOT number format as per defined in M-WI-QA-02)

EXP and/or 🞽 : YYYY-MM or YYYY/MM

CE mark (minimum height of 5mm with notified body's number)

Any additional marking required by local regulations



M-IFU-01 Rev 10<sup>th</sup> October 2024 (v.4)

## SECONDARY PACKAGING/ CONSUMER BOX

Remark: Equivalent statement may be used to convey the information in this secondary packaging; however, it shall carry the same meaning

## FRONT PANEL

Brand Name [logo]

### [Sub-brand/ Types]

#### No. of condoms contain in the package

#### **BACK / LEFT SIDE/ RIGHT SIDE PANELS**

Brand Name logo [Types] [With reservoir tip] [Nominal width] [Shape and Texture] [Lubricated or Dry] [Coloured or Natural] [Flavours] (Required if flavoured) [Nominal Length] (Required if less than 160mm) [Drawing of a condom] (Optional to convey all above information)

Brand Name [Types/ Texture] condoms are designed for pleasure and reliability.

• Conform to EN ISO 4074.

When used correctly every time you have sex, condom intended for contraception and prevention of sexually transmitted infections.

This product contains natural rubber latex which may cause allergic reactions including anaphylactic shock if the user is allergic to latex.	OR	LATEX
Condom is medical device	OR	MD
Use each condom only once.	OR	2
For maximum benefit, carefully follow the condom instructions inside this package.	OR	Ĺ
Store in a cool, dry place away from direct sunlight.	OR	룻絭
DO NOT USE OIL-BASED LUBRICANTS, such as petroleum jelly, vegetable/mineral oils or cold cream, as these may damage the latex condom.		
100% ELECTRONICALLY TESTED		QUALITY

ASSURANCE [logo]



M-IFU-01 Rev 10<sup>th</sup> October 2024 (v.4)

Manufacturer



Medical-Latex (DUA) Sdn. Bhd. Plo 8, Senai Industrial Estate, 81400 Senai, Johor, Malaysia. **CE mark** (minimum height of 5mm with notified body's number)

EU Authorized Representative OR EC REP Advena Limited

Tower Business Centre, 2nd Flr., Tower Street, Swatar, BKR 4013 Malta



: XXX company & address

UDI

UDI or other format [Barcode]

(When AIDC carriers other than the UDI carrier are part of the product labelling, the UDI carrier shall be readily identifiable and UDI symbol may be used as appropriate. Otherwise, the use of UDI symbol shall not be obligatory)

## **BOTTOM PANEL**

LOT and/or

: (LOT number format as per defined in M-WI-QA-02)

EXP and/or

: YYYY-MM or YYYY/MM



M-IFU-01 Rev 10<sup>th</sup> October 2024 (v.4)

## **INSTRUCTION FOR USE**

Remark: Information or statements in this IFU may be rephrased accordingly; however, it shall carry the same meaning.

## FRONT

Important Information/Safety Precautions:	Brand Name® [logo]
<ul> <li>A condom is for a single use only. If re-use there may be an increased risk of failure or infection.</li> <li>Store it in a cool, dry place away from sunlight. Heat can deteriorate the physical properties of condoms.</li> <li>DO NOT USE OIL BASED LUBRICANTS such as petroleum jelly, mineral oil and cold cream, as they may weaken the condom and cause subsequent failure of the product. Always use water based or latex compatible lubricants.</li> <li>Consult a doctor or a pharmacist if you or your partner is using prescription or over-the-counter medication that is applied to the penis or vagina and may come into contact with the condom.</li> <li>In case of latex allergy, condoms should only be used after consulting a doctor. The condoms are made of natural rubber latex, which might cause allergic reactions including anaphylactic shock.</li> <li>When used correctly every time you have sex, latex condoms help prevent pregnancy, reduce the risk of transmitting HIV/AIDS and other sexually transmitted diseases.</li> <li>Non-vaginal use of condoms increases the risk of the condoms slippage or being damaged. Seek medical assistance, at least within 72 hours should a condom leak or burst.</li> <li>Store in a cool dry place away from direct sunlight.</li> <li>Keep away from children.</li> <li>The use of additional lubricants during anal sex can reduce the risk of breakage. There is a risk of choking using condom orally.</li> <li>Condom is a medical device to be used by lay persons - adult male or female.</li> <li>Report any serious incident occurred on the condom to the manufacturer and the relevant national competent authority.</li> </ul>	
These condoms conform to International Standard ISO 4074/ EN ISO 4074.	
Medical-Latex (DUA) Sdn. Bhd. Plo 8, Senai Industrial Estate, 81400 Senai, Johor, Malaysia.	<b>CE mark</b> (minimum height of 5 mm with notified body's number and correct font, to be placed beside manufacturer's detail)
	Revision Date : 10 <sup>th</sup> October 2024 (v.4) Master reference information : M-IFU-01 (v.4)



M-IFU-01 Rev 10<sup>th</sup> October 2024 (v.4)

## BACK

#### How To Use A Condom

Prior to sex:

- Use a new condom each time you have sex. Always check the expiry date on the pocket.
- Take your condom out of the packet carefully, making sure that you don't damage it with your fingernails or jewellery.
- Always put the condom on as soon as the penis is erect but before there is any contact with the woman's genital area. This is important because fluid, which may contain sperm, can seep from the penis early during sex.
- Gently squeeze the tip, (the closed end) between your finger and thumb, to expel any trapped air and make space for the man's semen. Unroll the condom over the full length of the penis.
- Check if condom is slipping off/tightening excessively onto the penis as this may lead to breakage.
- Do not use the condom if the rubber material is sticky or brittle or the individual container is obviously damaged. Use a new one from an undamaged package.

After sex:

- After the man has ejaculated but before his erection is completely lost, hold the condom rim firmly around the penis while the penis is withdrawn. This makes sure that the condom doesn't slip, accidentally spilling semen in around the woman's vagina.
- To dispose the used condom, tie a knot in the end of the used condom to seal it. Wrap it in a tissue and dispose it hygienically. Do not flushed it down the toilet.

Ĩ	Consult Instructions for Use	LOT	Batch code
LATEX	Contains natural rubber latex		Manufacturer
8	Do not reuse	EC REP	European Authorized representative
Ť	Store in a cool, dry place	X	Use By / Expiry Date
*	Keep away from sunlight		Importer
MD	Medical device	UDI	Unique Device Identifier
Remark: Add in definition of any other symbols used on the packaging.			



## **Document History**

Version No	Author	Date	Description of Change
04	Nurul Syazwani	10.10.2024	Rearrange content and format of draft label. Remove 'Do not use if Package is damaged' symbol and 'Trash Bin' symbol from section IFU – Back side. Amend definition of 'Latex' and 'Do Not Reuse', EU AR' symbol



## PRIMARY PACKAGING/INDIVIDUALLY SEALED CONTAINER

Brand Name or Identity of Manufacturer/Importer

"LOT" and/or LOT

: (LOT number format as per defined in T-WI-QA-02)

"EXP" and/or : YYYY-MM or YYYY/MM

CE mark (minimum height of 5 mm with notified body's number)

Any additional marking required by local regulations.



### SECONDARY PACKAGING/CONSUMER BOX

Remark: Equivalent statement may be used to convey the information in this secondary packaging; however, it shall carry the same meaning

## FRONT PANEL

## Brand Name [logo] [Sub-brand/ Types] No. of condoms contain in the package

#### BACK/LEFT SIDE/ RIGHT SIDE PANELS

Brand Name ® logo [Types] [Nominal width] [Colours or Natural] [Shape and Texture] [Lubricated or Dry] [Nominal Length] (*Required if less than 160mm*) [Flavours] (*Required if flavoured*) [Drawing of a condom] (*Optional to convey all above information*)

Brand Name ® [Type /Texture] condoms are designed for pleasure and reliability

• Conform to EN ISO 4074

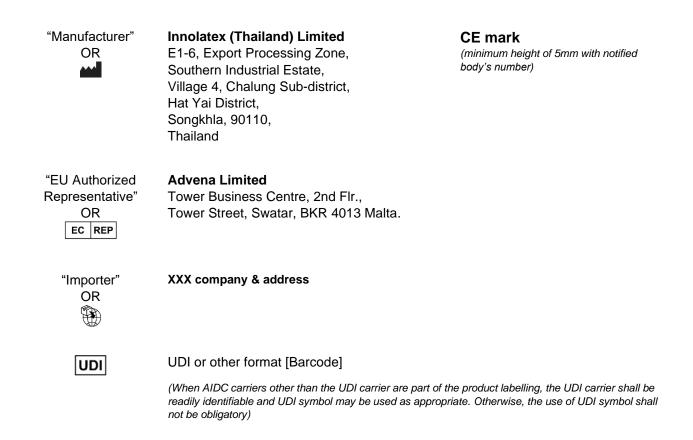
When used correctly every time you have sex, condom intended for contraception and prevention of sexually transmitted infections.

This product contains natural rubber latex which may cause allergic reactions including anaphylactic shock if the user is allergic to latex.	OR	LATEX
Condom is medical device	OR	MD
Use each condom only once	OR	2
For maximum benefit, carefully follow the condom instructions inside this package.	OR	Ĩ
Store in a cool, dry place away from direct sunlight.	OR	룻絭
<b>DO NOT USE OIL-BASED LUBRICANTS,</b> such as petroleum jelly, vegetable/mineral oils or cold cream, as these may damage the latex condom.		

100% ELECTRONICALLY TESTED QUALITY
ASSURANCE [logo]



T-IFU-01 Rev. 11<sup>th</sup> October 2024 (V.8)



## **BOTTOM PANEL**

"LOT" and/or LOT : (LOT number format as per defined in T-WI-QA-02)

"EXP" and/or ڬ

: YYYY-MM or YYYY/MM



## **INSTRUCTION FOR USE (IFU)**

Remark: Information or statements in this IFU may be rephrased accordingly; however, it shall carry the same meaning.

## FRONT

	IMPORTANT POINTS TO KNOW BEFORE USING A CONDOM	Brand Name ® [logo]
1. 2.	If extra lubrication is needed, use water-based lubricants. DO NOT USE OIL BASED LUBRICANTS such as petroleum jelly, mineral oil and cold cream, as they may weaken the condom and cause subsequent failure of the product. So can some topical medicines that are applied to the penis or vagina. If you are not sure about the effect of the medicines you're using on condoms, ask your doctor or pharmacist.	Instruction for Use
3.	Do not use the condom if the rubber materials are sticky or brittle. If the individual container is obviously damaged, discard that condom and use a new one from an undamaged package.	
4.	Seek medical assistance as soon as possible, at least within 72hour should a condom leak or burst during use.	
5.	Condoms are for single use only; reused condom could increase the risk of breakage and infection.	
6.	When used correctly every time you have sex, latex condoms help prevent pregnancy, reduce the risk of transmitting HIV/AIDS and other sexually transmitted infectious.	
7.	No method of contraception can provide 100% protection against pregnancy or transmission of HIV and STIs. If you suspect that you or your partner may have become pregnant or infected, consult your doctor immediately.	
8.	This product contains natural rubber latex which may cause allergic reactions including anaphylactic shock. If you are allergic to natural rubber latex products, consult your doctor for advice before use.	
9.	Store in a cool dry place away from direct sunlight.	
	Keep away from children. There is a risk of choking using a condom orally.	
	The use of additional lubricants during anal sex can reduce the risk of breakage.	
13.	Condom is a medical device intended to be used by lay persons - adult male or female.	
14.	Report any serious incident occurred from using the device to the manufacturer and the relevant national competent authority.	
15.	These condoms conform to International standards ISO 4074/ EN ISO 4074	
	Innolatex (Thailand) Limited E1-6, Export Processing Zone, Southern Industrial Estate, Village 4, Chalung Sub-district, Hat Yai District, Songkhla, 90110, Thailand	<b>CE mark</b> (minimum height of 5 mm with notified body's number and correct font, to be placed beside manufacturer's detail)
		Revision Date: 11 <sup>th</sup> October 2024 Master reference information: T-IFU-01 (V.8)



## BACK

Instruction	For Use				
Esou	<ol> <li>Carefully tear off foil p sure not to damage the</li> <li>During removal from for</li> </ol>		<ol> <li>While still holding the reservoir tip, Unroll the condom over the entire length of the erect penis with the other hand.</li> </ol>		
	damage to the condon fingernails, jewelry and	(J=K)	5. Stop and check if the condom slipping off or tightening excessively onto the penis as this might lead to breakage.		
	<ul> <li>condom gently, betwee and the forefinger to out of the tip, while condom over the head penis. This must be any contact occurs h penis and the partne assist in the preventio</li> </ul>			<ul> <li>6. After ejaculation, hold on the rim of the condom and slowly withdraw the penis while it is still erect so that the condom does not slip off.</li> <li>7. Remove the condom from your penis by sliding it off slowly. It is important not to permit the penis or used condom to touch the vagina area after withdrawal.</li> <li>8. Wrap the used condom and dispose it hygienically in a closed rubbish bin.</li> </ul>	
Ť	Store in a cool, dry place	豢	Keep away from sunlight	$\square$	Use by Date
	Contains natural rubber latex		Manufacturer	<b></b>	Consult Instruction for Use
	Importer	$\bigotimes$	Do not reuse	LOT	Batch code
EC REP	European authorized representative	MD	Medical Device	UDI	Unique Device Identifier
Remark: Add i	n definition of any other symbols used	on the packa	aging		



## **Document History**

Version No	Author	Date	Description of Change
06	Apinya Jiwraprapat	24.08.2023	Revised instruction for use.
07	Apinya Jiwraprapat	30.07.2024	Rearrange format.
08	Apinya Jiwraprapat	11.10.2024	<ul> <li>Rephrase statement of the latex symbol</li> <li>Remove the EC REP symbol and detail on the Instruction for Use (Front)</li> <li>Remove the symbol and definition of do not use if package is damaged</li> </ul>